# Neighbourhood Watch

A short guide of how to join in the movement



### What is Neighbourhood Watch?

- Neighbourhood Watch is the largest Crime Prevention volunteer organization in England and Wales, with over 2.3m members.
- We work within our local communities to increase the value of neighbourliness, community and resilience
- We help reduce crime and the fear of crime by providing crime prevention advice and acting upon it.
- We work in partnership with policing, councils and groups to achieve our goals



#### What are the basic roles?

#### Individual member

receive updates and newsletters via our messaging service

#### Member of an existing scheme

feel part of the community by joining other neighbours for a common objective

#### Coordinator - Start a scheme

- bring your neighbours together
- build and strengthen your community
- make your community more resilient
- Liaises with community partners



### The joining process



This will then enable you to choose to:

- Stay as an individual member
- Join a local scheme as a member
- Start a new scheme as a coordinator

<u>+</u>

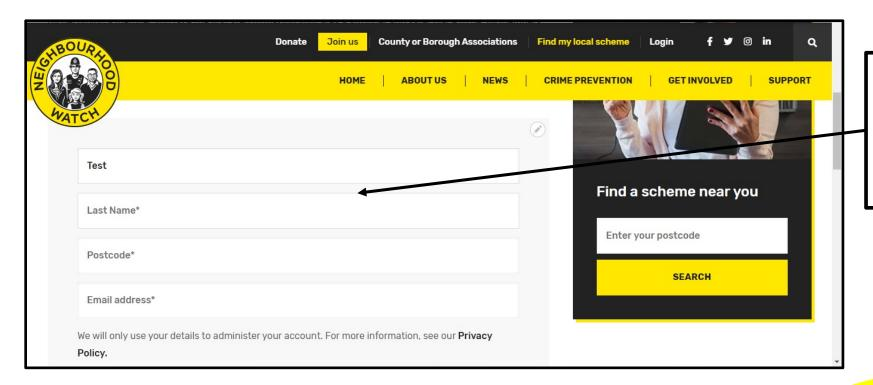
Visit

Visit www.ourwatch.org/join



### Joining up through OurWatch website

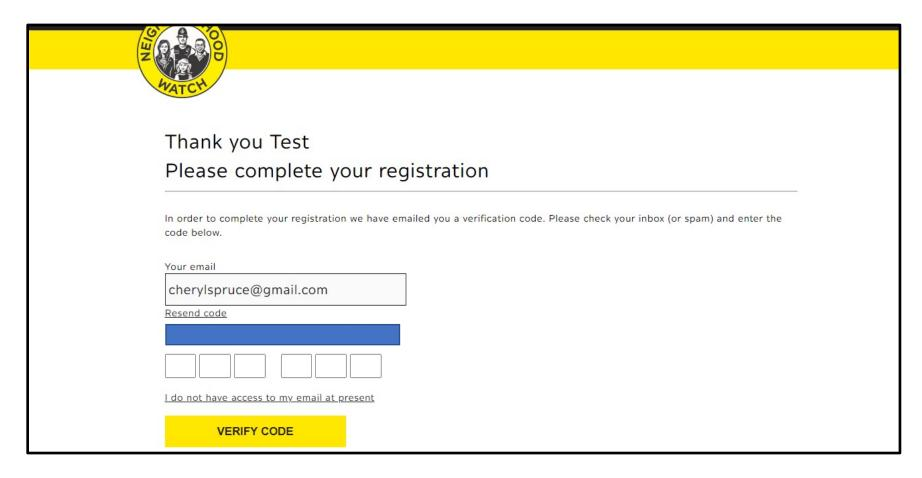
https://www.ourwatch.org.uk/join



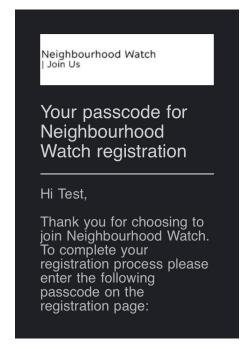
Scroll down page and complete the fields, agree the privacy policy and then click to say you are not a robot



## Complete 1<sup>st</sup> stage

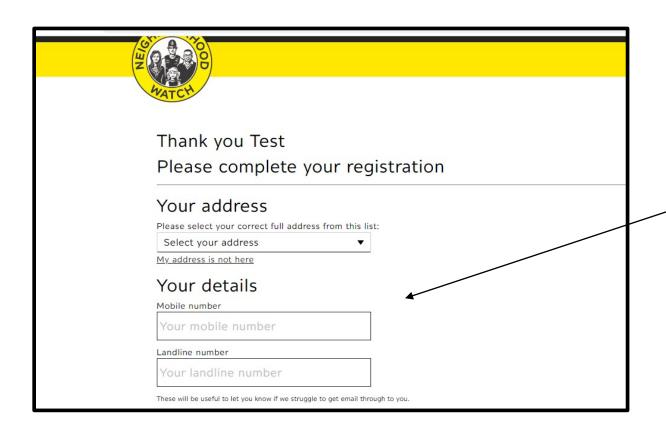


#### You will receive this email with the code to enter





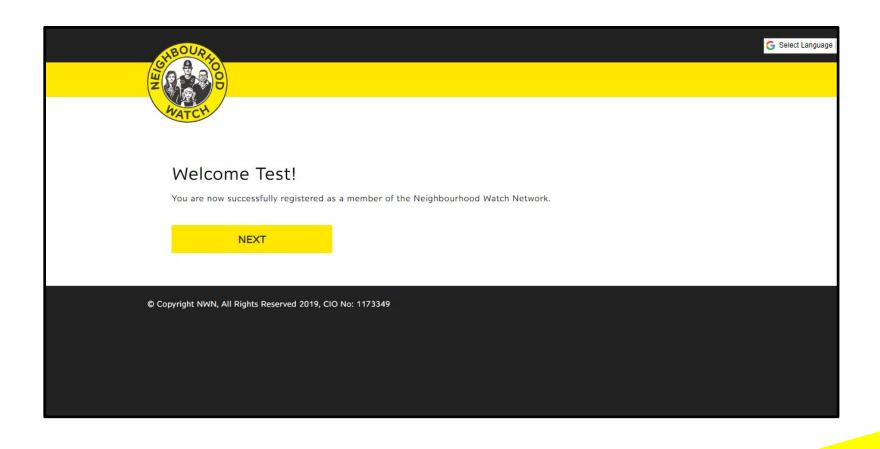
## **Completing your registration**



Complete the process by filling in the fields



# Registration complete – you are now a member

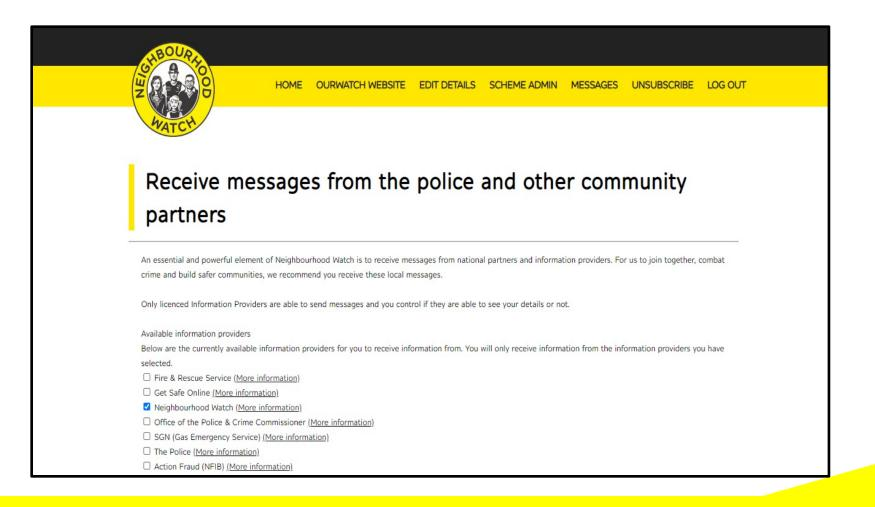






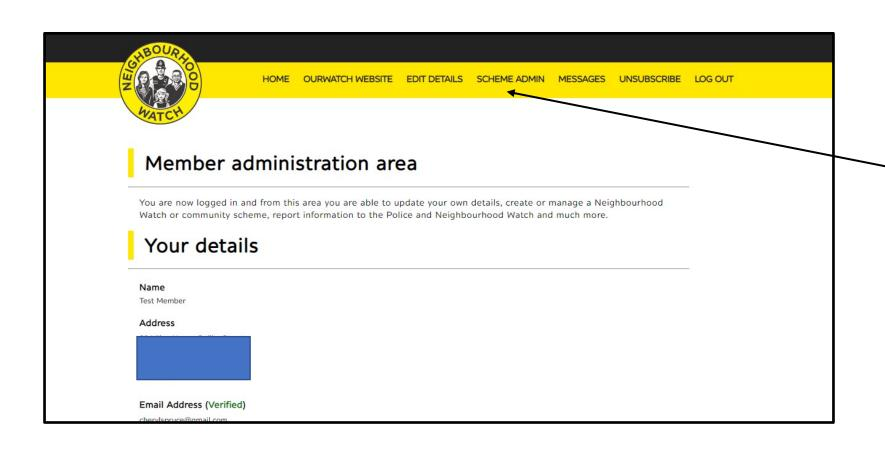
Neighbourhood Watch Network is a Charitable Incorporated Organisation (CIO) registered in England and Wales, no: 1173349

# Choose your preferences to receive information





#### Member Admin Area



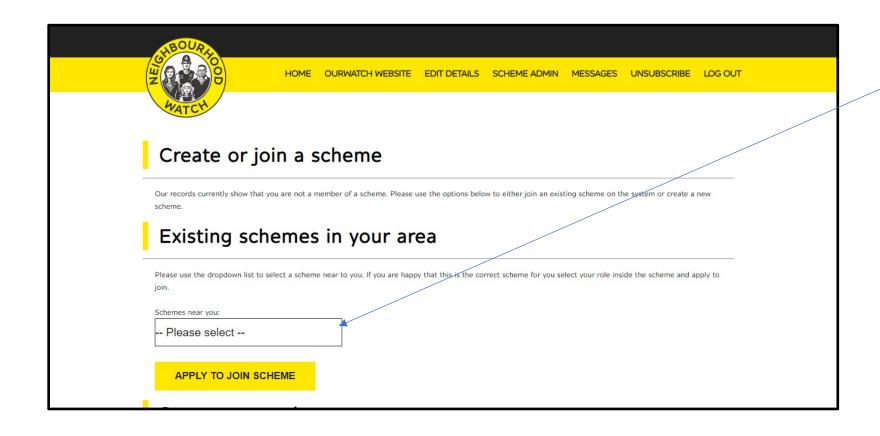
This is your member area.

Click on **SCHEME ADMIN** to join or start a scheme



Neighbourhood Watch Network is a Charitable Incorporated Organisation (CIO) registered in England and Wales, no: 1173349

### Joining or create a scheme

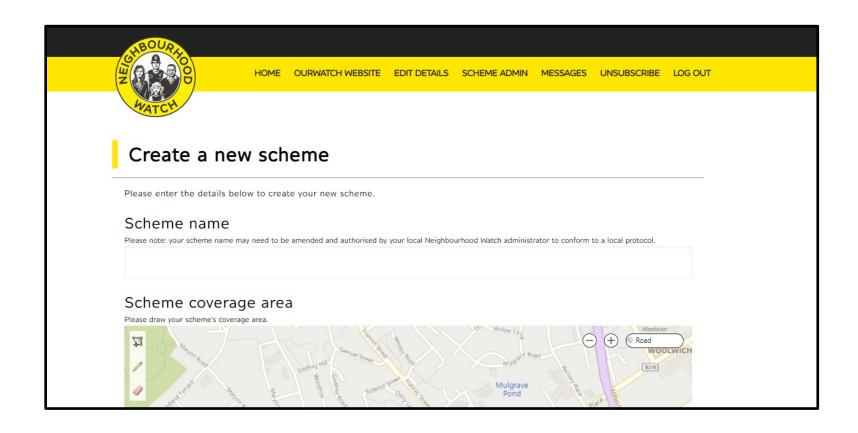


Click here to see a list of local schemes in your area – select scheme that you want to join and click **APPLY TO JOIN SCHEME** 

Scroll down to start a scheme. At bottom click on click here to start a new scheme



## Starting a new scheme

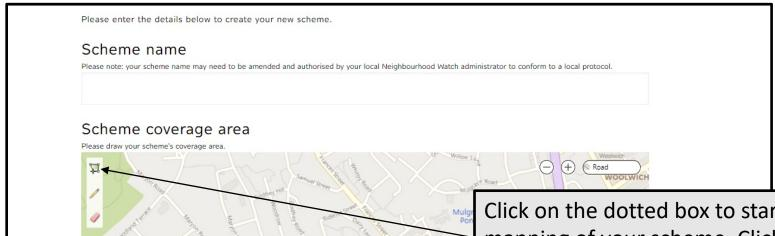


Insert Scheme Name – Road or area plus postcode



## Mapping your scheme

Number of households covered by your scheme



Mapping your scheme means that users will be able to find your scheme using their postcode and your scheme will show on our website.

Click on the dotted box to start your mapping of your scheme. Click where you want to start and drag the curser to the next point to draw a box/shape that reflects your scheme area. Only cover the area that your scheme is in, if you only do one side of the road, then only select that one side.



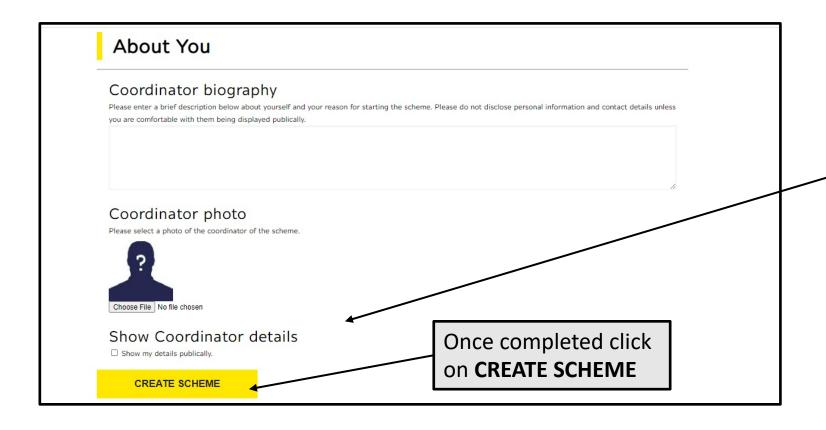
### Complete scheme registration



Complete the fields, add a scheme description about the scheme, not about you



#### Information about the coordinator



This is where you fill in about the coordinator. You can also choose not to have these details shown to the public.



# Joining and adding a scheme is now complete



